ARCHITECTURAL WALL PANELS

Color Chart

- Final color selection should be made from actual color chips.
- All products are available in smooth or embossed finish.
- Trim is available in all colors.
- Review the sample warranty for complete performance attributes and terms and conditions.

SIGNATURE® 300

STANDARD COLORS



** Minimum quantities and/or extended lead times required. Please inquire.



SIGNATURE® 200 STANDARD COLORS

Siliconized Polyester Polar White is a Straight Polyester.



SIGNATURE® 300 METALLIC



COPPER METALLIC** * SILVER METALLIC *
SR .46 SRI 51 SR .52 SRI 58

** Minimum quantities and/or extended lead times required. Please inquire.

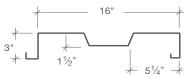
Metallic coatings are directional. Panels and trim must be installed oriented in the same direction to prevent perceived shade variances.



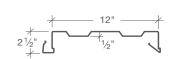
DESIGNER® SERIES



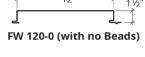
SHADOWRIB™



NUWALL®



FW-120





FW 120-1 (with Bead)